MAZDA CX-3

100 A

10.6

San ?

ZOOM-ZOOM





CX-3 G20 SPORT FEATURES

- 16 inch alloy wheels >>
- Headlamps (Halogen) >>
- Power mirrors (body coloured >> with auto folding function)
- Wipers (front) 2-speed with **»** variable intermittent function
- Front seats with: height **>>** adjustment (driver) and seat back pocket (passenger)
- Seat trim: Black cloth >>
- Rear seats with: 60/40 split fold **>>** backrest

- Electric Parking Brake with Auto Hold
- 8-inch full-colour touch screen display (MZD Connect)
- Apple CarPlay[™] (wireless) and Android Auto[™] (wired)
- Audio system with: AM/FM tuner, Digital radio (DAB+) and 6 speakers
- Bluetooth[®] hands-free phone and audio capability§
- Multi-function commander control

- Advanced keyless push-button engine start
- Parking sensors (rear)[†]
- Reverse camera[†]
- Blind Spot Monitoring (BSM)⁺
- Rear Cross Traffic Alert (RCTA)⁺
- Smart City Brake Support [Forward/Reverse] (SCBS F/R)⁺
- Keyless Window Open

* Fuel consumption figures are based on ADR 81/02 test results. They are useful in comparing the fuel consumption of different vehicles. They may not be the fuel consumption achieved in practice. This will depend on traffic, road conditions and how the vehicle is driven. † i-Activsense and other safety technologies are driver assist technologies only and should not be used in place of skilled and safe driving practices. It is the driver's sole responsibility to monitor vehicle surroundings and conditions and comply with all applicable laws at all times. § Please check the compatibility of your device (particularly your mobile phone) with the specific Mazda vehicle you intend to purchase, as not all devices operate correctly. Visit mazda.com.au/Bluetooth or consult your Mazda Dealer for further information.



POWERTRAIN

Skyactiv-G

- Drivetrain: FWD
- Fuel consumption (combined): 6.3 l/100km* (FWD, auto)
- Max power: 110 kW @ 6,000 rpm

- Max torque: **»** 195 Nm @ 2,800 rpm
- Transmission: 6-speed auto (Skyactiv-Drive)



CX-3 G20 PURE FEATURES – ADDITIONAL TO G20 SPORT

»

- Leather-wrapped: gear shift knob **»** and steering wheel
- Daytime running lamps (LED) >>
- Headlamps (LED) >>
- Tail-lamps (LED) >>
- Headlamps auto on/off >>
- Seats (rear) with centre fold **»** down armrest
- Overhead sunglass storage box >>

- Active Driving Display (flip-up) >>
- Satellite navigation >>
- Rear-view mirror with auto >> dimming function
- High Beam Control (HBC)[†] >>>
- Lane Departure Warning (LDW)[†] **»**
- Driver Attention Alert (DAA)[†] >>

* Fuel consumption figures are based on ADR 81/02 test results. They are useful in comparing the fuel consumption of different vehicles. They may not be the fuel consumption achieved in practice. This will depend on traffic, road conditions and how the vehicle is driven. + i-Activsense and other safety technologies are driver assist technologies only and should not be used in place of skilled and safe driving practices. It is the driver's sole responsibility to monitor vehicle surroundings and conditions and comply with all applicable laws at all times.



Rain sensing wipers

POWERTRAIN

Skyactiv-G

- Drivetrain: FWD **»**
- Fuel consumption (combined): 6.3 l/100km* (FWD, auto)
- Max power: **»** 110 kW @ 6,000 rpm

- Max torque: **»** 195 Nm @ 2,800 rpm
- Transmission: 6-speed auto (Skyactiv-Drive)



CX-3 G20 EVOLVE FEATURES – ADDITIONAL TO G20 PURE

»

- 18 inch machined alloy wheels **»**
- Seat trim: White Maztex / Tan **»** Grand Luxe suede
- Grand Luxe Tan suede door and **»** dashboard trim inserts
- Parking sensors (front)[†]
- Gloss black exterior mirrors **»**

- ^ Grand Luxe[®] is a registered trademark of Seiren Co., Ltd.



POWERTRAIN

Skyactiv-G

- Drivetrain: FWD **»**
- Fuel consumption (combined): **»** 6.3 l/100km* (FWD, auto)
- Max power: **»** 110 kW @ 6,000 rpm

- Max torque: **»** 195 Nm @ 2,800 rpm
- Transmission: 6-speed auto (Skyactiv-Drive)

* Fuel consumption figures are based on ADR 81/02 test results. They are useful in comparing the fuel consumption of different vehicles. They may not be the fuel consumption achieved in practice. This will depend on traffic, road conditions and how the vehicle is driven. + i-Activsense and other safety technologies are driver assist technologies only and should not be used in place of skilled and safe driving practices. It is the driver's sole responsibility to monitor vehicle surroundings and conditions and comply with all applicable laws at all times.



CX-3 G20 TOURING SP FEATURES – ADDITIONAL TO G20 EVOLVE

- 18 inch black machined alloy **»** wheels
- Seat trim: Black Leather / Grey **»** Grand Luxe suede
- Front seats with: 2-position **>>** memory function (driver), 10-way power adjustment (driver) and heating function
- Power mirrors (black with heating >> and auto folding function)

- Front fog-lamps (LED) **»**
- Advanced keyless entry **»**
- Mazda Radar Cruise Control >> (MRCC)[†] with Stop & Go function
- Traffic Sign Recognition (TSR)⁺
- Black Painted Roof



POWERTRAIN

Skyactiv-G

- Drivetrain: FWD **»**
- Fuel consumption (combined): 6.3 l/100km* (FWD, auto)
- Max power: **»** 110 kW @ 6,000 rpm

- Max torque: **»** 195 Nm @ 2,800 rpm
- Transmission: 6-speed auto (Skyactiv-Drive)

* Fuel consumption figures are based on ADR 81/02 test results. They are useful in comparing the fuel consumption of different vehicles. They may not be the fuel consumption achieved in practice. This will depend on traffic, road conditions and how the vehicle is driven. + i-Activsense and other safety technologies are driver assist technologies only and should not be used in place of skilled and safe driving practices. It is the driver's sole responsibility to monitor vehicle surroundings and conditions and comply with all applicable laws at all times.



CX-3 G20 AKARI FEATURES – ADDITIONAL TO G20 TOURING SP

- 18 inch black machined alloy **»** wheels
- Power sliding and tilt glass **»** sunroof
- Seat trim: Black leather[#] **>>**
- Bose[®] premium audio with **»** 7 speakers

- 360° View Monitor[†] **»**
- Adaptive LED Headlamps (ALH)⁺ >>

- ^ Stop & Go function on Automatic model only.
- * Fuel consumption figures are based on ADR 81/02 test results. They are useful in comparing the fuel consumption of different vehicles. They may not be the fuel consumption achieved in practice. This will depend on traffic, road conditions and how the vehicle is driven.
- # Leather interior includes some Maztex material on selected high-impact surfaces.



POWERTRAIN


Skyactiv-G

- Drivetrain: FWD **»**
- Fuel consumption (combined): **»** 6.3 l/100km* (FWD, auto)
- Max power: **»** 110 kW @ 6,000 rpm

- Max torque: **»** 195 Nm @ 2,800 rpm
- Transmission: 6-speed auto (Skyactiv-Drive)

+ i-Activsense and other safety technologies are driver assist technologies only and should not be used in place of skilled and safe driving practices. It is the driver's sole responsibility to monitor vehicle surroundings and conditions and comply with all applicable laws at all times.

CHOOSE YOUR COLOUR AND INTERIOR TRIMS



Black cloth (G20 Sport and G20 Pure)

White Maztex and Tan Grand Luxe Synthetic Suede Black Leather and Grey Grand Luxe ~ Synthetic Suede Black leather[#] (G20 Akari) (G20 Touring SP) (G20 Evolve)

- ^ At extra cost.
- + Also available in Touring SP grade with black roof.
- # Leather interior includes some Maztex material on selected high-impact surfaces.
- ~ Grand Luxe[®] is a registered trademark of Seiren Co., Ltd.

Powertrain		2.0L I4 Petrol FW
Bore and stroke (mm)		83.5 x 91.2
Compression ratio		13.0 : 1
Drivetrain		FWD
Emissions standard		Euro stage V
Engine capacity (cc)		1,998
Engine type		2.0 litre in-line 4 o
	Auto (combined)	6.3
	Auto (extra urban)	5.5
	Auto (urban)	7.7
CO_2 Emissions (g/km)*	Combined – Automatic	143
Fuel system		Electronic direct in
Fuel tank capacity (litres)		48

* Fuel consumption and CO₂ figures are based on ADR 81/02 test results. They are useful in comparing the fuel consumption of different vehicles. They may not be the fuel consumption and emissions achieved in practice. This will depend on traffic and road conditions and how the vehicle is driven.

WD

cylinder 16 valve DOHC S-VT petrol (SKYACTIV-G) engine

injection



Powertrain (continued)		2.0L I4 Petrol FWD					
Gear ratio – Auto:	1st	3.552					
	2nd	2.022					
	3rd	1.452	1.452				
	4th	1.000					
	5th	0.708					
	6th	0.599					
	Reverse	3.893					
	Final drive	4.325					
Maximum power (kW @ rpm)		110 @ 6,000					
Maximum torque (Nm @ rpm)		195 @ 2,800					
Recommended fuel		Unleaded (91RON or hi	gher) or E10				
Throttle control		Electronic (drive-by-wire	e)				
Transmission:	Auto	6-speed (Skyactiv-Drive)				
Model Availability		G20 Sport	G20 Pure	G20 Evolve	G20 Touring SP	G20 Akari	
5-seat SUV:	2.0L I4 Petrol FWD / 6-speed automatic	•		•	•	•	

	4th	1.000				
	5th	0.708				
	6th	0.599				
	Reverse	3.893				
	Final drive	4.325				
Maximum power (kW @ rpm)		110 @ 6,000				
Maximum torque (Nm @ rpm)		195 @ 2,800				
Recommended fuel		Unleaded (91RON or hi	gher) or E10			
Throttle control		Electronic (drive-by-wire	e)			
Transmission:	Auto	6-speed (Skyactiv-Drive)			
Model Availability		G20 Sport	G20 Pure	G20 Evolve	G20 Touring SP	G20 Akari
5-seat SUV:	2.0L I4 Petrol FWD / 6-speed automatic	•	•	•	•	•



Chassis and Powertrain Technologies	G20 Sport
Automatic transmission drive selection	•
Automatic transmission kickdown switch	•
Electric Parking Brake with Auto Hold	•
Electric power assist steering	•
Hill Launch Assist (HLA)	•
i-stop	•
Skyactiv-Body	•
Skyactiv-Chassis	•
Skyactiv-Vehicle Dynamics G-Vectoring Control (GVC)	•





Chassis		G20 Sport	G20 Pure	G20 Evolve	G20 Touring SP	G20 Akari	
Brake diameter (mm):	Front			280			
	Rear			265			
Brake type:	Front	Ventilated dis		Ventilated disc			
	Rear			Solid disc			
Suspension:	Front		MacPherson strut				
	Rear	Torsion beam					
Turning circle kerb to kerb (m)		10.6					
Tyre size		215/60 R16	215/60 R16	215/50 R18	215/50 R18	215/50 R18	
Tyre index		95V	95V	92V	92V	92V	
Wheel size		16 X 6.5 J	16 X 6.5 J	18 X 7.0 J	18 X 7.0 J	18 X 7.0 J	
Wheel type		Alloy	Alloy	Alloy	Alloy	Alloy	
Tyre size (spare)		T125/90 D16					
Wheel size (spare)		16 x 4.0 T					
Wheel type (spare)		Temporary (Steel)					



Weights and Capacities

Cargo room volume VDA (litres) Rear seats up and to tonneau cover 264 Rear seats folded down and up to roof Cargo room volume VDA (litres) 1,174 2.0L I4 Petrol FWD / 6-speed automatic Kerb weight (kg): 1,294 Towing capacity $^{\gamma}$ (kg): Braked ------Unbraked 655 Tow ball download maximum (kg) _____

Dimensions		G20 Sport	G20 Pure	G20 Evolve	G20 Touring SP	G20 Akari
Ground clearance (mm):	With 75kg driver	145	145	145	145	145
	Unladen	155	155	155	155	155
Overall length (mm)				4,275		
Overall width (mm)		1,765	1,765	1,765	1,780	1,780
Overall height (mm)				1,535		
Track (mm):	Front			1,525		
	Rear			1,520		
Wheelbase (mm)				2,570		

 \neg Kerb weight is the unladen weight of the vehicle, including all fluids and a full tank of fuel. Υ When fitted with a Mazda Genuine Towing kit. Subject to State and Territory regulations.

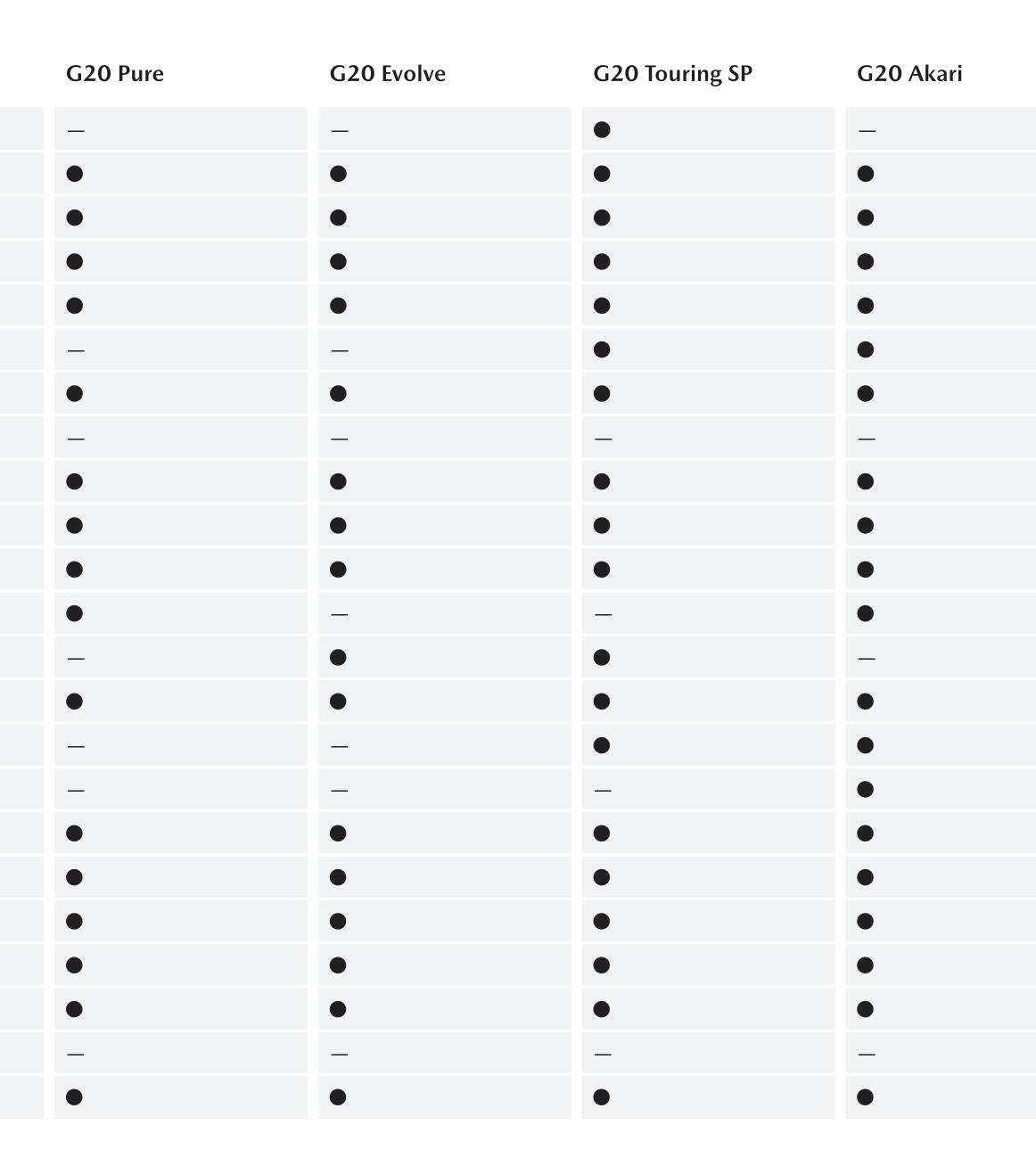
G20 Sport

G20 Pure	G20 Evolve	G20 Touring SP	G20 Akari
264	264	264	231
1,174	1,174	1,174	1,141
1,294	1,294	1,294	1,306
 	1,200		
655	655	655	675
 	50		





Black Painted RoofDaytime running lamps (LED)Door handles (body coloured)•Exhaust extensions (chrome)•Front and rear bumpers (body coloured)•Front fog-lamps (LED)
Door handles (body coloured)•Exhaust extensions (chrome)•Front and rear bumpers (body coloured)•
Exhaust extensions (chrome) Front and rear bumpers (body coloured)
Front and rear bumpers (body coloured)
Front fog-lamps (LED)
Green-tinted windscreen, side and rear windows
Headlamps halogen
LED —
auto on/off —
Exterior mirrors: with power adjustment
body coloured
gloss black —
auto folding
heated —
Power sliding and tilt glass sunroof —
Power windows
Rear spoiler
Tail-lamps (LED) —
Window demister (rear)
Wipers (front):2-speed with rain-sensing function-
2-speed with variable intermittent function
Wiper (rear)with intermittent function

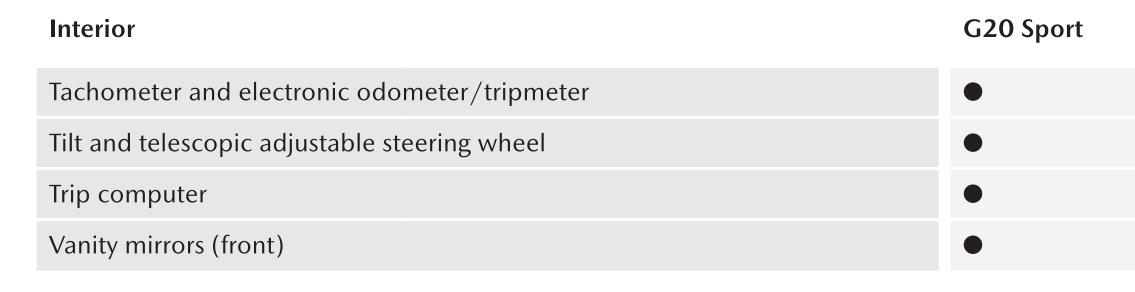




Interior		G20 Sport	
Active Driving Display			
Air-conditioning			
Air-conditioning (climate control)			
Ambient temperature display			
Critical function warning lights/c	chimes	•	
Cruise control		•	
Mazda Radar Cruise Control wit	h Stop & Go function	—	
Cupholders			
Door bottle holders (front and rear)			
Glove box			
Instrument panel light dimmer		•	
Interior illumination:	Cargo room lamp	•	
	Entry system with delayed fade	•	
	Map reading spot lamps	•	
	Power window switch (driver)	•	
Interior release for fuel filler door	r	•	
Leather-wrapped:	Gear shift knob	—	
	Steering wheel	—	
One touch (up and down) powe	r window (driver)	•	
Global Open Keyless Window Co	ontrol	•	
Overhead sunglass storage box		—	
Rear-view mirror with auto dimn	ning function	_	

G20 Pure	G20 Evolve	G20 Touring SP	G20 Akari
•	•	•	•
—		_	—
•	•	•	•
•		•	•
•		•	•
•	•	•	•
—	—	•	•
•	•		•
•	•		•
•	•	•	•
•	•	•	•
•	•	•	•
	•	•	•
		•	•
	•	•	•
	•	•	•
		•	•
		•	•
	•	•	•
	•	•	•
	•	•	•
			•





Infotainment

8-inch full colour touch screen display (MZD Connect)	•
AM/FM tuner	•
Apple CarPlay ^{®§} (Wireless) and Android [®] Auto [§]	•
Auxiliary-audio input jack (3.5mm mini-stereo)	•
Bluetooth [®] hands-free phone and audio capability [§]	•
Digital radio (DAB+)	•
Internet radio integration (Stitcher [™] and Aha [™])	•
Multi-function commander control	•
Radio Data System (RDS) program information	•
Satellite navigation	—
Speakers (6)	•
Bose [®] premium audio with 7 speakers	—
Steering wheel-mounted audio controls	•
USB-audio input port (iPod compatible)	•

• = Standard, - = Not available.

G20 Sport



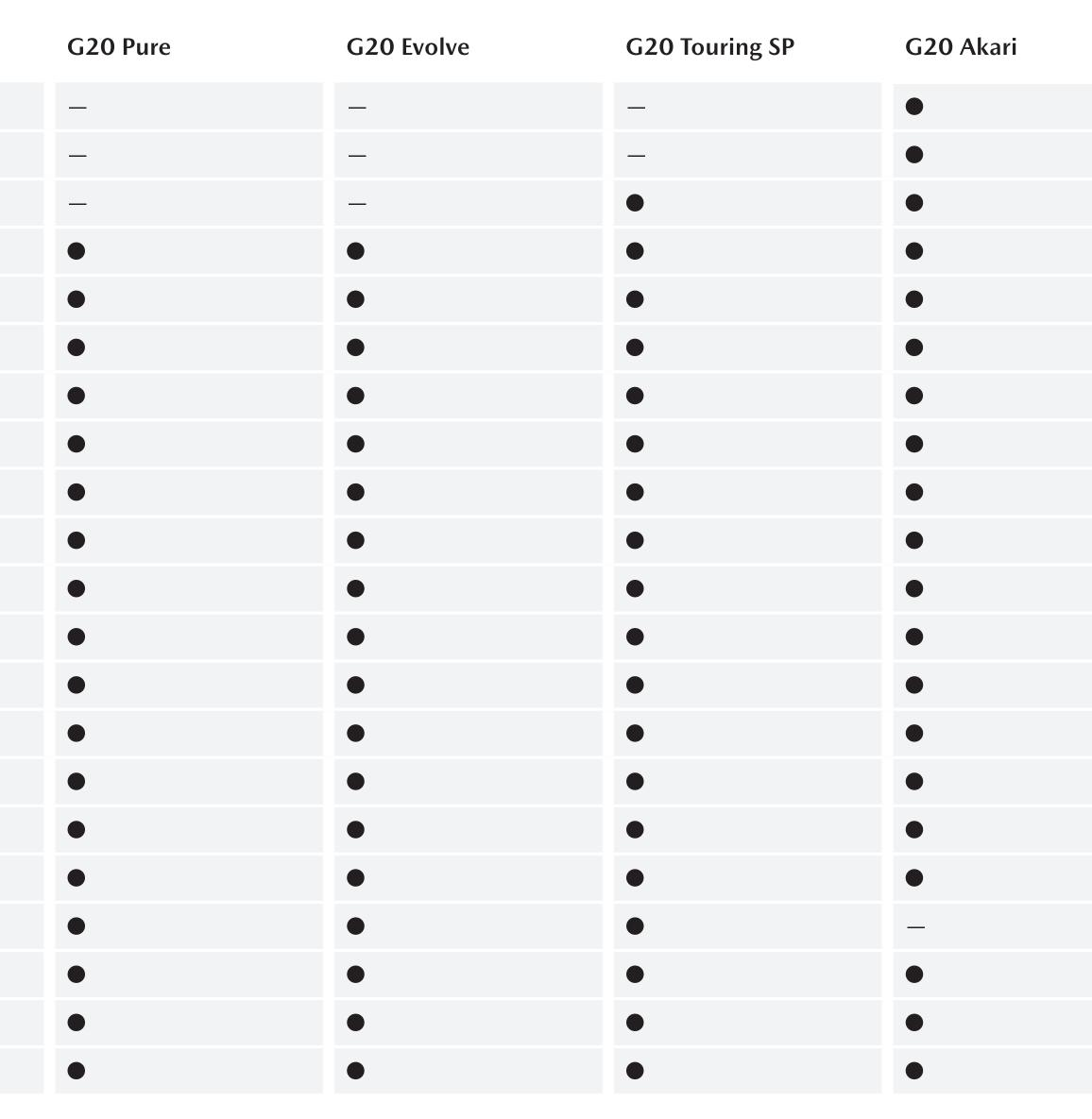
§ Please check the compatibility of your Bluetooth[®] device (particularly your mobile phone) with the specific Mazda vehicle you intend to purchase, as not all devices operate correctly. Visit www.mazda.com.au/Bluetooth or consult your Mazda Dealer for further information.





Safety and Security		G20 Sport
360° View Monitor		_
Adaptive LED Headlamps (ALH)		_
Advanced keyless entry		_
Advanced keyless push-button engine start		•
Airbags SRS:	Front (driver and passenger)	•
	Side (front)	•
	Curtain (front and rear)	•
Anti-lock Braking System (ABS) ⁺		•
Blind Spot Monitoring (BSM) ⁺		•
Childproof rear door locks		•
Driver Attention Alert (DAA) ⁺		_
Dynamic Stability Control (DSC) ⁺		•
Electronic Brake-force Distribution (EBD) [†]		•
Emergency Brake Assist (EBA) [†]		•
Emergency Stop Signal (ESS) [†]		•
Engine immobiliser		•
High mount stop lamp		•
High Beam Control (HBC) [†]		—
Hill Launch Assist (HLA) [†]		•
Intrusion-minimising brake peda	•	
ISOFIX child restraint anchor po	•	
Standard Natavailable		

• = Standard, - = Not available.

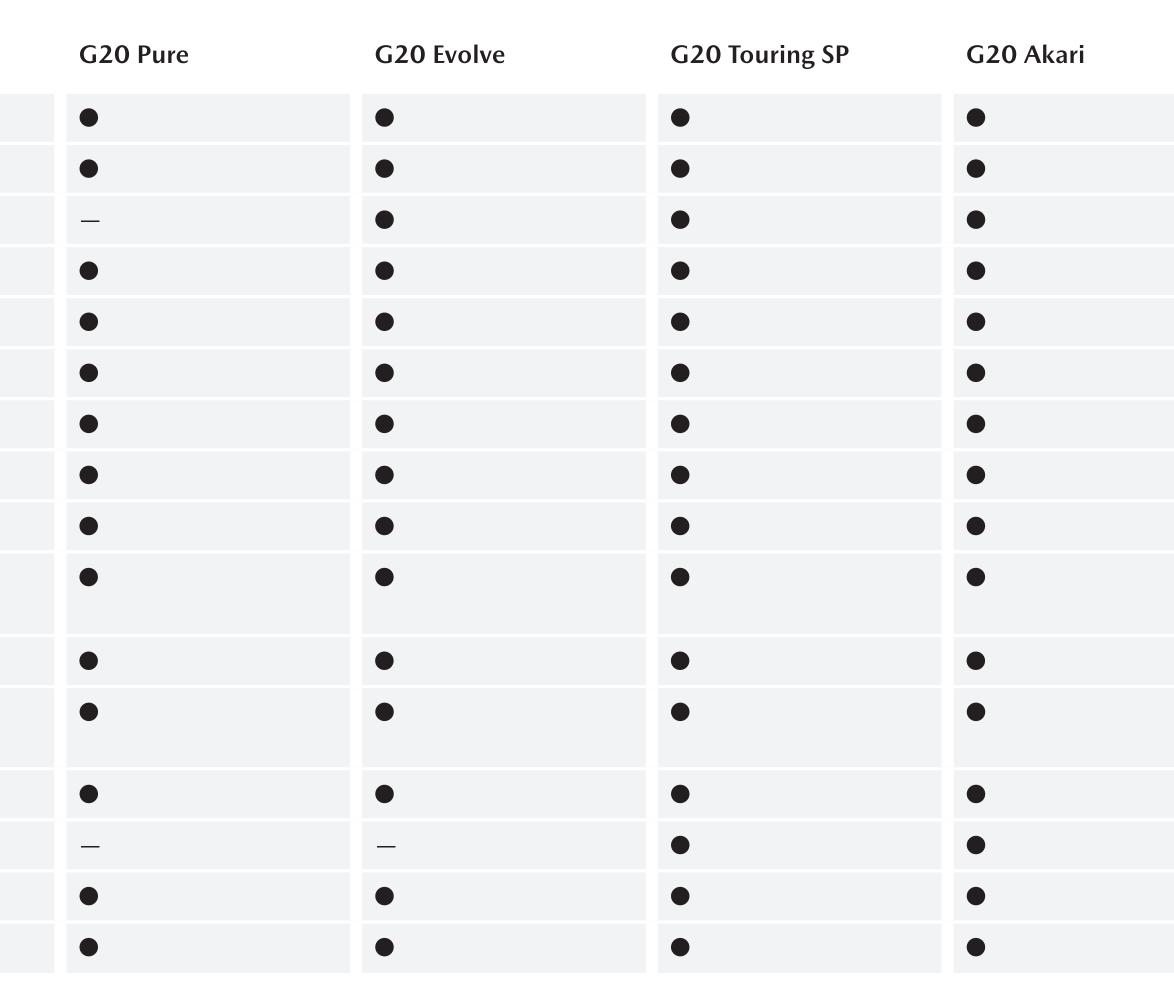



† i-Activsense and other safety technologies are driver assist technologies only and should not be used in place of skilled and safe driving practices. It is the driver's sole responsibility to monitor vehicle surroundings and conditions and comply with all applicable laws at all times.



Safety and Security	G20 Sport
Lane Departure Warning (LDW) ⁺	-
Left-hand-side convex (wide angle) exterior mirror	•
Parking sensors (front) [†]	—
Parking sensors (rear) [†]	•
Rear Cross Traffic Alert (RCTA) ⁺	•
Remote central locking (2 transmitters)	•
Reverse camera	•
Seat-belt warning (front and rear)	•
Seat-belts 3-point lap-sash (all seats)	•
Seat-belts (front) with pretensioners, load-limiters and height adjustable shoulder anchorages	•
Side impact door beams	•
Smart City Brake Support [Forward/Reverse] (SCBS F/R) with front pedestrian detection [†]	•
Traction Control System (TCS) [†]	•
Traffic Sign Recognition (TSR) ⁺	-
'Triple H' safety construction with front and rear crumple zones	•
Whiplash-minimising front seats	•
• = Standard, — = Not available.	† i-Activsense and other

+ i-Activsense and other safety technologies are driver assist technologies only and should not be used in place of skilled and safe driving practices. It is the driver's sole responsibility to monitor vehicle surroundings and conditions and comply with all applicable laws at all times.





Seats

G20 Sport

Front seats with:	2-position memory function (driver)	—
	10-way power adjustment (driver)	—
	Adjustable head restraints	•
	Heating function	—
	Height adjustment	•
	Lumbar support adjustment (driver)	—
	Rake and slide adjustment	•
	Seat back pocket (passenger)	•
Rear seats with:	60/40 split fold backrest	•
	Adjustable head restraints	•
	Centre fold down armrest	—
Seat trim:	Black cloth	•
	White Maztex/Tan Grand Luxe ^{®^} Synthetic Suede	—
	Black leather [#] /Grey Grand Luxe ^{®^} Synthetic Suede	—
	Black leather [#]	—

• = Standard, - = Not available.

Leather interior includes some Maztex material on selected high-impact surfaces. ^ Grand Luxe[®] is a registered trademark of Seiren Co., Ltd.







For further information, visit mazda.com.au or Freecall 1800 034 411

All care is taken to ensure the accuracy of this brochure and availability of vehicles and features at the time of publication, however, to the extent permitted by law, Mazda Australia Pty Ltd will not be liable for any loss suffered or incurred by a purchaser or prospective purchaser if the content is inaccurate or not up to date, or if it withdraws any vehicles or features referred to in the brochure from the market. Specifications, features and model availability may vary from state to state and may change without notice. Please refer to mazda.com.au or consult your Mazda Dealer prior to placing an order to ascertain current information on model availability, specifications, options, features and prices. Mazda Australia Pty Ltd ABN 78 004 690 804. 211A Wellington Road, Mulgrave, Victoria 3170. iPod is a trademark of Apple Inc., registered in the US and other countries. Published August 2023. MAZ15374



