





G20 PURE FEATURES

- 16-inch alloy wheels (metallic grey finish)
- 7-inch TFT LCD multi-information meter display
- 8.8-inch widescreen colour display (Mazda Connect)
- Active Driving Display (HUD)
- Advanced keyless push-button engine **»** start
- Airbags SRS: front (driver and **»** passenger), side (front), knee (driver) and curtain (front and rear)
- Air-conditioning
- Apple CarPlay[®] and Android Auto[™] (USB)
- Audio system with: AM/FM tuner, DAB+ Digital Radio and 8 speakers
- Blind Spot Monitoring (BSM)[†]
- Bluetooth[®] (hands-free compatible)[§]
- Bluetooth[®] audio (MP3 compatible)[§] **>>**
- Driver Attention Alert (DAA) **>>**
- Electric parking brake with Auto Hold

- Emergency Stop Signal (ESS)[†] **»**
- Forward Obstruction Warning (FOW)⁺
- Headlamps (LED) with auto on/off function
- High Beam Control (HBC)[†]
- Hill Launch Assist (HLA)⁺
- Lane Departure Warning (LDW)[†]
- Lane-keep Assist System (LAS)[†]
- Leather-wrapped: gear shift knob and steering wheel
- Mazda Connected Services
- Mazda Radar Cruise Control (MRCC)⁺ with Stop & Go
- Multi-function commander control
- Overhead sunglass storage box
- Parking sensors (rear)
- Exterior mirrors with power adjustment
- Exterior mirrors with auto folding function
- Power windows with auto up/down (all windows)

- Rear Cross Traffic Alert (RCTA)[†]
- Rear spoiler
- Reverse camera
- Satellite navigation
- Seat trim: black cloth
- Seats (rear) with: 60/40 split-fold backrest
- Smart Brake Support (SBS)
- Smart Brake Support Rear (SBS-R)
- Smart Brake Support Rear Crossing
- (SBS-RC)
- Tilt and telescopic adjustable steering wheel
- Traffic Sign Recognition (TSR)⁺
- (TPMS)[†]
- USB-C device charging and audio input
- Wiper (rear) with intermittent function
- Wipers (front) 2-speed with rain-sensing function

POWERTRAIN


Tyre Pressure Monitoring System

- 2.0 litre in-line 4 cylinder 16 valve DOHC S-VT petrol with i-stop and cylinder deactivation
- 6-speed automatic transmission (Skyactiv-Drive)
- 114kW @ 6,000rpm **»**
- 200Nm @ 4,000rpm
- FWD
- Fuel consumption 6.3 L/100kms

OPTIONAL VISION TECHNOLOGY

- 360° View Monitor[†]
- 10.25" widescreen colour display (Mazda Connect)
- Cruising & Traffic Support (CTS)[†]
- Driver monitoring[†]
- Front Cross Traffic Alert (FCTA)
- Front parking sensors

§ Please check the compatibility of your Bluetooth[®] device (particularly your mobile phone) with the specific Mazda vehicle you intend to purchase as not all devices operate correctly. Visit www.mazda.com.au/Bluetooth or consult your Mazda Dealer for further information. † i-Activsense, other safety technologies and driverassistance features do not replace the driver's judgement, and should not be used in place of skilled and safe driving practices. It is the driver's sole responsibility to monitor vehicle surroundings and conditions and comply with all applicable laws at all times. ^Stop & Go function on Automatic model only.





G20 EVOLVE FEATURES – ADDITIONAL TO G20 PURE

>>

»

- 18-inch alloy wheels (silver finish) **»**
- Air-conditioning (dual-zone climate **»** control) with rear vents
- Paddle shift gear control
- Seats (rear) with centre fold down armrest with cup holder
- Wireless phone charger (Qi) Wireless Apple CarPlay[®] and Android Auto™

§ Please check the compatibility of your Bluetooth[®] device (particularly your mobile phone) with the specific Mazda vehicle you intend to purchase as not all devices operate correctly. Visit www.mazda.com.au/Bluetooth or consult your Mazda Dealer for further information. † i-Activsense, other safety technologies and driver-assistance features do not replace the driver's judgement, and should not be used in place of skilled and safe driving practices. It is the driver's sole responsibility to monitor vehicle surroundings and comply with all applicable laws at all times. ^Stop & Go function on Automatic model only.

POWERTRAIN

- 2.0 litre in-line 4 cylinder 16 valve DOHC S-VT petrol with i-stop and cylinder deactivation
- 6-speed automatic transmission (Skyactiv-Drive)
- 114kW @ 6,000rpm **»**
- 200Nm @ 4,000rpm **»**
- FWD **»**
- Fuel consumption 6.3 L/100kms **»**

OPTIONAL VISION TECHNOLOGY

- 360° View Monitor⁺
- 10.25" widescreen colour display **»** (Mazda Connect)
- Cruising & Traffic Support (CTS)⁺ **»**
- Driver monitoring[†] **»**
- Front Cross Traffic Alert (FCTA) **»**
- Front parking sensors **»**





G20 TOURING FEATURES – ADDITIONAL TO G20 EVOLVE

>>

»

- Advanced keyless entry **»**
- Exterior mirror with auto dimming **»** function (driver side)
- Exterior mirror with reverse tilt down **»** function (driver side)
- Exterior mirrors with position memory
- Seat trim: Black leather[#]
- Seats (front) with: 10-way power adjustment (driver) including lumbar adjustment (driver) and 2-position memory

§ Please check the compatibility of your Bluetooth[®] device (particularly your mobile phone) with the specific Mazda vehicle you intend to purchase as not all devices operate correctly. Visit www.mazda.com.au/Bluetooth or consult your Mazda Dealer for further information. † i-Activsense, other safety technologies and driver-assistance features do not replace the driver's judgement, and should not be used in place of skilled and safe driving practices. It is the driver's sole responsibility to monitor vehicle surroundings and comply with all applicable laws at all times. ^Stop & Go function on Automatic model only.

Vanity mirrors (front) with illumination Parking sensors (front)

POWERTRAIN

- 2.0 litre in-line 4 cylinder 16 valve DOHC S-VT petrol with i-stop and cylinder deactivation
- 6-speed automatic transmission (Skyactiv-Drive)
- 114kW @ 6,000rpm **»**
- 200Nm @ 4,000rpm **»**
- FWD **»**
- Fuel consumption 6.3 L/100kms **»**

OPTIONAL VISION TECHNOLOGY

- 360° View Monitor[†]
- 10.25" widescreen colour display (Mazda Connect)
- Cruising & Traffic Support (CTS)[†] **»**
- Driver monitoring[†] **»**
- Front Cross Traffic Alert (FCTA) **»**





CX-30 TOURING LE FEATURES – ADDITIONAL TO G20 TOURING

- Seat trim: Terracotta Maztex and Black » **»** Grande Luxe Synthetic Suede[^]
- 18-inch alloy wheels (black metallic) **»**
- Gloss black exterior mirrors and front **»** signature wing
- 10.25-inch widescreen colour display (Mazda Connect)
- 360° View Monitor

»

»

- Cruising & Traffic Support (CTS)⁺

§ Please check the compatibility of your Bluetooth[®] device (particularly your mobile phone) with the specific Mazda vehicle you intend to purchase as not all devices operate correctly. Visit www.mazda.com.au/Bluetooth or consult your Mazda Dealer for further information. † i-Activsense, other safety technologies and driver-assistance features do not replace the driver's judgement, and should not be used in place of skilled and safe driving practices. It is the driver's sole responsibility to monitor vehicle surroundings and comply with all applicable laws at all times. ^Grand Luxe[®] is a registered trademark of Seiren Co., Ltd.

Driver monitoring[†] Front Cross Traffic Alert (FCTA)⁺

POWERTRAIN

- 2.0 litre in-line 4 cylinder 16 valve DOHC S-VT petrol with i-stop and cylinder deactivation
- 6-speed automatic transmission (Skyactiv-Drive)
- 114kW @ 6,000rpm **»**
- 200Nm @ 4,000rpm **»**
- FWD **»**
- Fuel consumption 6.3 L/100kms **»**





G20 ASTINA – ADDITIONAL TO TOURING

»

>>

- 10.25-inch widescreen colour display **»** (Mazda Connect)
- 18-inch alloy wheels **»** (bright finish)
- 360° View Monitor[†] **»**
- Adaptive LED Headlights (ALH)[†] **»**
- Cruising & Traffic Support (CTS)[†] >>

- Driver monitoring[†]
- Front Cross Traffic Alert (FCTA)⁺ >>
- Glass sunroof with power tilt and slide
- Seat trim: Black leather[#] >>
- Frameless rear view mirror >>

- Premium Bose® amplifier and 12 speakers
- Remote operated power tailgate (open/close)
- Heated front seats

responsibility to monitor vehicle surroundings and conditions and comply with all applicable laws at all times.

POWERTRAIN

Steering wheel heater

- 2.0 litre in-line 4 cylinder 16 valve DOHC S-VT petrol with i-stop and cylinder deactivation
- 6-speed automatic transmission (Skyactiv-Drive)
- 114kW @ 6,000rpm **»**
- 200Nm @ 4,000rpm **»**
- FWD **»**
- Fuel consumption 6.3L/100kms **»**



G25 TOURING FEATURES – ADDITIONAL TO G20 EVOLVE

>>

»

>>

- Advanced keyless entry **»**
- Exterior mirror with auto dimming function (driver side)
- Exterior mirror with reverse tilt down **»** function (driver side)
- Exterior mirrors with position memory
- Seat trim: Black leather[#]
- Seats (front) with: 10-way power adjustment (driver) including lumbar adjustment (driver) and 2-position memory
- Vanity mirrors (front) with illumination Parking sensors (front)

Leather interior includes some Maztex material on selected high-impact surfaces. † i-Activsense, other safety technologies and driver-assistance features do not replace the driver's judgement, and should not be used in place of skilled and safe driving practices. It is the driver's sole responsibility to monitor vehicle surroundings and conditions and comply with all applicable laws at all times.

POWERTRAIN

- Skyactiv-G 2.5 litre in-line 4 cylinder 16 valve DOHC S-VT petrol with i-stop and cylinder deactivation
- 6-speed automatic transmission (Skyactiv-Drive)
- 139kW @ 6,000rpm **»**
- 252Nm @ 4,000rpm **»**
- FWD **»**
- Fuel consumption 6.6 L/100kms **»**

OPTIONAL VISION TECHNOLOGY

- 360° View Monitor[†]
- 10.25" widescreen colour display (Mazda Connect)
- Cruising & Traffic Support (CTS)⁺ **»**
- Driver monitoring[†] **»**
- Front Cross Traffic Alert (FCTA) **»**



G25 GT SP – ADDITIONAL TO G25 TOURING

>>

>>

»

- 10.25-inch widescreen colour display **»** (Mazda Connect)
- 18-inch alloy wheels **»** (black metallic)
- Exterior mirror with auto dimming **»** function (driver side)
- Exterior mirror with reverse tilt down **»** function (driver side)
- Exterior mirrors with position memory
- Seat trim: Burgundy leather* >>
- Exterior side mirrors in gloss black⁺
- Vanity mirrors (front) with illumination
- Glass sunroof with power tilt and slide
- Steering wheel heater **»**
 - Heated front seats

Leather interior includes some Maztex material on selected high-impact surfaces. † i-Activsense, other safety technologies and driver-assistance features do not replace the driver's judgement, and should not be used in place of skilled and safe driving practices. It is the driver's sole responsibility to monitor vehicle surroundings and conditions and comply with all applicable laws at all times.

POWERTRAIN

- Skyactiv-G 2.5 litre in-line 4 cylinder 16 valve DOHC S-VT petrol with i-stop and cylinder deactivation
- 6-speed automatic transmission (Skyactiv-Drive)
- 139kW @ 6,000rpm **»**
- 252Nm @ 4,000rpm **»**
- FWD or i-Activ AWD
- Fuel consumption 6.6 L/100kms FWD and 6.8L/100kms AWD

OPTIONAL VISION TECHNOLOGY

- 360° View Monitor[†] **»**
- Cruising & Traffic Support (CTS)[†]
- Driver monitoring[†] **»**
- Front Cross Traffic Alert (FCTA) **»**





G25 ASTINA – ADDITIONAL TO G25 GT SP

»

>>

>>

- 18-inch alloy wheels (bright finish) >>
- 360° View Monitor[†] >>>
- Adaptive LED Headlights (ALH)[†] **»**
- Cruising & Traffic Support (CTS)[†] **»**
- Driver monitoring[†] **»**

- Front Cross Traffic Alert (FCTA)⁺
- Seat trim: Black leather[#]
- Frameless rear view mirror

- Premium Bose[®] amplifier and **»** 12 speakers
- Remote operated power tailgate (open/close)

responsibility to monitor vehicle surroundings and conditions and comply with all applicable laws at all times.

POWERTRAIN

- 2.5 litre in-line 4 cylinder 16 valve **»** DOHC S-VT petrol with i-stop and cylinder deactivation
- 6-speed automatic transmission (Skyactiv-Drive)
- 139kW @ 6,000rpm **»**
- 252Nm @ 4,000rpm **»**
- FWD or i-Activ AWD **»**
- Fuel consumption 6.6 L/100kms FWD **»** and 6.8L/100kms AWD



MAZDA CONNECTED SERVICES

Convenience and peace of mind are at your fingertips with Mazda Connected Services[‡]. Seamlessly stay in touch with your Mazda through the MyMazda app, enabling you to effortlessly locate your vehicle, monitor its health status, send navigation directions directly to your car, and much more.



STOLEN VEHICLE ASSISTANCE




• If there is a change in your vehicle status such as tyre pressure, you will be notified by an alert via push message through MyMazda app.

REMOTE LOCK

FLASH LIGHTS

‡ Connected services are subject to change at any time without notice. Mazda Connected Services are provided during a 3-year complimentary period starting from the vehicle registration date, with annual subscription fees applying thereafter. Once started, Connected Services cannot be refunded, but will remain available for reactivation on the vehicle if sold or transferred. To use Connected Services, the MyMazda App must be installed on the customer's compatible phone, with an active MyMazda account and cellular mobile network coverage (which may vary by location). Not all devices support connectivity. Refer to your Owner's Manual for important feature details and related privacy information.



• In the event of your car being stolen, simply use the MyMazda app to request Stolen Vehicle Assistance. They'll track it in real-time and share the vehicle's location with the local police.

VEHICLE STATUS & HEALTH

• Simply touch and hold the lock icon in the MyMazda app to easily lock your Mazda's doors from your smartphone.

• Use MyMazda app remote control on your smartphone or Apple Watch[®] to locate your vehicle more easily by flashing its lights.



CURFEW NOTIFICATION

• Driver Alert and Parental Control update you when your vehicle is driving above a certain speed, distance, drive time or curfew.





SAFETY ASSURED

• In the event of a collision, Connected Services connects your vehicle to Emergency Services, sending an ambulance if needed. An emergency SOS button is also within easy reach of the front seat occupants.

VEHICLE LOCATOR

• The Vehicle Locator makes finding your car in a multi-storey car park easier than ever, using the map on your smartphone.

GEOFENCE

• Keep a close eye on your vehicle by setting a predefined area that when the vehicle enters & exits, you are updated via the MyMazda App.







CHOOSE YOUR COLOUR AND INTERIOR TRIMS

 Snowflake White Pearl Mica
 Ceramic Metallic
 Platinum Quartz Metallic
 Zircon Sand Metallic
 Soul Red Crystal Metallic



Black cloth (Pure)

Black cloth (Evolve)

Terracotta Maztex and Black Suede (G20 Touring LE)

- ^ At extra cost.
- # Leather interior includes some Maztex material on selected high-impact surfaces.



Deep Crystal Blue Mica Polymetal Grey^

Machine Grey Metallic

Jet Black Mica

Burgundy leather# (GT SP)

Black leather# (Astina and Touring)

Powertrain		Skyactiv G 2.0 2.0L I4 Petrol FWD	Skyactiv G 2.5 2.5L I4 Petrol FWD	Skyactiv G 2.5 2.5L I4 Petrol AWD				
Bore and stroke (mm)		83.5 x 91.2	89.0 x 100.0	89.0 x 100.0				
Compression ratio		13.0:1	13.0:1	13.0:1				
Drivetrain		FWD	FWD	i-ACTIV AWD				
Emissions standard		Euro stage 5	Euro stage 5	Euro stage 5				
Engine capacity (cc)		1,998	2,488	2,488				
Engine type		2.0 litre in-line 4 cylinder 16 valve DOHC S-VT petrol (Skyactiv G) with i-stop and cylinder deactivationn	2.5 litre in-line 4 cylinder 16 valve DOHC S-VT petrol (Skyactiv G) with i-stop and cylinder deactivation	2.5 litre in-line 4 cylinder 16 valve DOHC S-VT petrol (Skyactiv G) with i-st and cylinder deactivation				
Fuel consumption (I/100km)*:	Auto (combined)	6.3	6.6	6.8				
	Auto (extra-urban)	5.6	5.5	5.7				
	Auto (urban)	7.5	8.5	8.7				
Fuel system		Electronic direct injection						
Fuel tank capacity (litres)		51	51	48				
Gear ratio – Auto:	1st	3.552	3.552	3.552				
	2nd	2.022	2.022	2.022				
	3rd	1.347	1.347	1.347				
	4th	1.000	1.000	1.000				
	5th	0.745	0.745	0.745				
	6th	0.599	0.599	0.599				
	Reverse	3.052	3.052	3.052				
	Final drive	4.095	4.095	4.095				

* Fuel consumption figures are based on ADR 81/02 test results. They are useful in comparing the fuel consumption of different vehicles. They may not be the fuel consumption achieved in practice. This will depend on traffic and road conditions and how the vehicle is driven.



Powertrain (continued)	Skyactiv G 2.0 2.0L 14 Petrol FWD	Skyactiv G 2.5 2.5L 14 Petrol FWD	Skyactiv G 2.5 2.5L 14 Petrol AWD
Maximum power (kW @ rpm)	114kW @ 6,000 rpm	139kW @ 6,000 rpm	139kW @ 6,000 rpm
Maximum torque (Nm @ rpm)	200Nm @ 4,000 rpm	252Nm @ 4,000 rpm	252Nm @ 4,000 rpm
Recommended fuel		Unleaded or E10 (91RON or higher)	
Throttle control		Electronic (drive-by-wire)	
Transmission		6-speed auto Skyactiv-Drive	

Model Availability	G20 Pure	G20 Evolve	G20 Touring	G20 Touring LE	G20 Astina	G25 Touring	G25 GT SP	G25 Astina
2.0L I4 Skyactiv G Petrol 6-speed Automatic FWD	•	•	•	•	•	—	—	_
2.5L I4 Skyactiv G Petrol 6-speed Automatic FWD	—	_	—	_	—	•		•
2.5L I4 Skyactiv G Petrol 6-speed Automatic AWD	—	—	—	—	—	—	0	Ο

Dimensions		G20 Pure	G20 Evolve	G20 Touring	G20 Touring LE	G20 Astina	G25 Touring	G25 GT SP	G25 Astina
Ground clearance laden (mm)									
Overall length (mm)					4,395)			
Overall width (mm)									
Overall height (mm)					1,540)			
Track (mm):	Front				1,565				
	Rear				1,565)			
Wheelbase (mm)					2,655)			

• = Standard, \bigcirc = Option, - = Not available.



Weights and Capacities		G20 Pure	G20 Evol
		FWD	FWD
Cargo room volume VDA (litres)			
Kerb weight (kg)	Auto	1,468	1,468
Towing capacity [¶] (kg):	Braked		
	Unbraked		
Tow-ball download maximum (kg)			

Chassis Powertrain Technology	G20 Pure	G20 Evolve	G20 Touring	G20 Touring LE	G20 Astina	G25 Touring	G25 GT SP	G25 Astina
Active Air Shutter	•	•	•	•	•	•	•	•
Automatic transmission drive selection	•	•	•	•	•	•	•	•
Automatic transmission kickdown switch	•	•	•	•	•	•	•	•
Electric Parking Brake with Auto Hold	•	•	•	•	•	•	•	•
Electric power assist steering	•	•	•	•	•	•	•	•
Hill Launch Assist (HLA)	•	•	•	•	•	•	•	•
i-stop	•	•	•	•	•	•	•	•
Cylinder Deactivation	•	•	•	•	•	•	•	•
Off-road Traction Assist	_	_	_	_	_	_	O*	O*
Skyactiv-Body	•	•	•	•	•	•	•	•
Skyactiv-Chassis	•	•	•	•	•	•	•	•
Skyactiv-Vehicle Dynamics G-Vectoring Control Plus (GVC-Plus)	•	•	•	•	•	•	•	•
Paddle shift gear control	—	•	•	•	•	•	•	•


• = Standard, O^* = Option available with AWD models, - = Not available.

olve	G20 Touring	G20 Touring LE	G20 Astina	G25 Touring	G25 G1	Г SP	G25 As	tin
	FWD	FWD	FWD	FWD	FWD	AWD	FWD	A
		31	7					
	1,468	1,468	1,479	1,468	1,479	1,546	1,479	1,
		1,20	00					
		60	0					
		80)					

¶ When fitted with a Mazda genuine towing kit. Subject to State and Territory regulations.

† Driver assist technology only. It should not be used in place of skilled and safe driving practices. It is the driver's sole responsibility to monitor vehicle surroundings and conditions and comply with all applicable laws at all times.






Chassis	G20 Pure	G20 Evolve	G20 Touring	G20 Touring LE	G20 Astina	G25 Touring	G25	GT SP	G25 /	Astina	
		FWD	FWD	FWD	FWD	FWD	FWD	FWD	AWD	FWD	AWD
Brake diameter (mm):	Front					29	95				
	Rear	265	265	265	265	265	265	265	303	265	303
Brake type:	Front					Ventila	ited disc				
	Rear					Solic	disc				
Steering type					E	Electric power	assist steerin	g			
Suspension:	Front		MacPherson strut								
	Rear					Torsio	n beam				
Turning circle kerb to kerb (m)						1(0.6				
Tyre size		215/65R16	215/55R18	215/55R18	215/55R18	215/55R18	215/55R18	215/55R18	215/55R18	215/55R18	215/55
Tyre index		98H	95H	95H	95H	95H	95H	95H	95H	95H	95H
Wheel size		16x6.5J	18X7J	18X7J	18X7J	18X7J	18X7J	18X7J	18X7J	18X7J	18X7J
Wheel type		Alloy									
Tyre size (spare)			T135/80D17								
Tyre size (spare) Wheel type (spare)						Tempora	ary (steel)				

Options

Pure and Evolve Vision Technology [*]	Touring Vision Technology*	GT SP Vision Technology*
10.25" Widescreen Infotainment (Mazda Connect)	10.25" Widescreen Infotainment (Mazda Connect)	360° View Monitor
360° View Monitor	360° View Monitor	Cruising & Traffic Support (CTS)
Cruising & Traffic Support (CTS)	Cruising & Traffic Support (CTS)	Driver monitoring
Driver monitoring	Driver monitoring	Front Cross Traffic Alert (FCTA)
Front Cross Traffic Alert (FCTA)	Front Cross Traffic Alert (FCTA)	
Front parking sensors		
*Optional on G20 Pure, G20 Evolve.	*Optional on G20 and G25 Touring.	*Optional on G25 GT SP.
Standard on G20 Touring LE, and G20 and G25 Astina Grades.	Standard on G20 Touring LE, and G20 and G25 Astina Grades.	Standard on G20 Touring LE, and G20 and G25 Astina Grades.
	Front parking sensors are standard on Touring grade and above.	Front parking sensors and 10.25" Widescreen Infotainment come standard on GT SP grad





grade.

Exterior	G20 Pure	G20 Evolve	G20 Touring	G20 Touring LE	G20 Astina	G25 Touring	G25 GT SP	G25 Astina
Green-tinted (UV cutting) windscreen, side and rear windows	•		•	•	•	•	•	•
Headlamps (LED)	•	•	•	•	•	•	•	•
Headlamps auto on/off function	•	•	•	•	•	•	•	•
Exterior mirror (driver side) with auto dimming function	-	—		•	•			•
Exterior mirror (driver side) with reverse tilt down function	-	—	•	•	•	•	•	•
Exterior mirrors with power adjustment					•			•
Exterior mirrors with position memory function	-	—			•		•	•
Exterior mirrors with auto folding function					•		•	•
Exterior mirrors with heating function	-	—	•		•	•	•	•
Power sliding and tilt glass sun-roof	-	—	_	—	•	—	•	•
Power windows with auto up/down (all windows)	•		•		•	•	•	•
Rear spoiler	•		•		•	•	•	•
Remote operated power tailgate (open/close)	-	—	_	_	•	_	_	•
Tail-lamps (LED)	•		•		•	•	•	•
Window demister (rear)	•		•		•	•	•	•
Wipers (front) 2-speed with rain-sensing function	•		•		•	•	•	•
Wiper (rear) with intermittent function	•	•	•		•	•	•	•


• = Standard, - = Not available.



Seats		G20 Pure	G20 Evolve	G20 Touring	G20 Touring LE	G20 Astina	G25 Touring	G25 GT SP	G25 Astina
Seat trim:	Black cloth	•	•	—	—	—	—	—	—
	Black leather [#]	—	—	•	—	•	•	—	
	Burgundy leather [#]	—	—	—	—	—	—	•	—
	Teracotta Maztex with Black Grand Luxe [®] Synthetic Suede ²	—	_	_	•	_	_	_	_
Front seats with:	2-position memory function	—	—	•		•	•	•	
	10-way power adjustment (driver)	—	—	•			•		•
	Adjustable head restraints	•	•	•		•	•	•	•
	Heating function	—	_	_	•	•	_	•	•
	Height adjustment (driver)	•	•	•	—	•	•	•	•
	Height adjustment (passenger)	—	•	•		•	•	•	•
	Lumbar adjustment (driver)	—	_	•		•	•	•	•
	Rake and slide adjustment	•	•	•		•	•	•	•
	Seat back pocket (passenger)	•	•	•		•	•	•	•
Rear seats with:	60/40 split fold backrest	•	•	•		•	•	•	•
	Adjustable head restraints	•	•	•		•	•	•	•
	Centre fold down armrest	—		•	•	•		•	•

• = Standard, - = Not available.

Leather interior includes some Maztex material on selected high impact surfaces.




Interior		G20 Pure	G20 Evolve	G20 Touring	G20 Touring LE	G20 Astina	G25 Touring	G25 GT SP	G25 Astina
Active Driving Display		•	•	•	•	•	•	•	•
Air-conditioning		•	—	-	_	-	_	_	-
Air-conditioning (dual-zone c	limate control) with rear vents	_	•	•	•	•	•	•	•
Ambient temperature display		•	•	•	•	•	•	•	•
Centre armrest console with t	ray	•	•	•	•	•	•	•	•
Critical function warning light	s/chimes	•	•	•	•	•	•	•	•
Cruise control		•	•	•	•	•	•	•	•
Cupholders		•	•	•	•	•	•	•	•
Door bottle holders (front and	d rear)	•	•	•	•	•	•	•	•
Electric Parking Brake with Aut	to Hold	•	•	•	•	•	•	•	•
Glove box		•	•	•	•	•	•	•	•
Heated steering wheel function	n	—	_	-	-	•	—	•	•
Instrument panel light dimme	r	•	•	•	•	•	•	•	•
Interior illumination:	Cargo room lamp	•	•	•	•	•	•	•	•
	Entry system with delayed fade	•		•	•	•	•	•	•
	Map reading spot lamps	•	•	•	•	•	•	•	•
Leather-wrapped:	Gear shift knob	•	•	•	•	•	•	•	•
	Steering wheel	•	•	•	•	•	•	•	•
One touch (up and down) po	wer windows (all)	•	•	•	•	•	•	•	•
Overhead sunglass storage bo	X	•	•	•	•	•	•	•	•
Paddle shift gear control		—	•	•	•	•	•	•	•
Mazda Radar Cruise Control (MRCC) ⁺ with Stop & Go [^]	•	•	•	•	•	•	•	•
Rear-view mirror with auto di	mming function	—	•	•	•	•	•	•	•
Rear-view mirror (frameless) w	vith auto dimming function	_	_	_	_	•	_	_	•

• = Standard, - = Not available.

+ Driver assist technology only. It should not be used in place of skilled and safe driving practices. It is the driver's sole responsibility to monitor vehicle surroundings and conditions and comply with all applicable laws at all times.

^ Stop and Go function available on Automatic models only.




Interior (continued)	G20 Pure	G20 Evolve	G20 Touring	G20 Touring LE	G20 Astina	G25 Touring	G25 GT SP	G25 Astina
Tachometer and electronic odometer/ tripmeter		•	•	•	•	•	•	•
Tilt and telescopic adjustable steering wheel	•	•	•	•	•	•	•	•
Trip Computer	•	•	•	•	•	•	•	•
Vanity mirrors (front)	•	•	—	—	—	—	—	—
Vanity mirrors (front) with illumination	-	—	•	•	•	•	•	•
Infotainment	G20 Pure	G20 Evolve	G20 Touring	G20 Touring LE	G20 Astina	G25 Touring	G25 GT SP	G25 Astina
8.8-inch widescreen colour display (Mazda Connect)				—	—	•	—	—
10.25-inch widescreen colour display (Mazda Connect)	O^*	O^*	O^*	•	•	O^*	•	•
AM/FM tuner		•		•	•	•	•	•
Apple CarPlay ^{®§} and Android [®] USB	•	•	•	•	•	•	•	•
Auto: Wireless	—	•	•	•	•	•	•	•
Bluetooth [®] hands-free phone and audio capability [§]		•		•	•	•	•	•
DAB+ digital radio			•	•	•	•	•	•
Wireless charger	—		•	•	•	•	•	•
USB-C ports Device Charging	—	—		•	•	•	•	•
Device/USB connection for a	udio —	—		•	•	•	•	•
Multi-function commander control				•	•	•	•	•
Premium Bose [®] amplifier and speakers	—	—	—	—	•	_	—	•
Radio Data System (RDS) program information				•	•	•	•	•
Satellite navigation				•	•	•	•	•
Speakers (8)		•		•	—	•	•	—
Speakers (12)	_	—	—	—	•	_	—	
Steering wheel-mounted audio controls		•			•	•		•
Mazda Connected Services [#]					•	•	•	•

• = Standard, O^* = Option available as part of optional Vision Technology, - = Not available.

§ Please check the compatibility of your device (particularly your mobile phone) with your Mazda Dealer as not all devices support connectivity or use all available features.

Refer to Mazda Connected Services page in this brochure for further information.






Safety and Security		G20 Pure	G20 Evolve	G20 Touring	G20 Touring LE	G20 Astina	G25 Touring	G25 GT SP	G25 Astina
360° View Monitor [†]		O*	O*	O*	•	•	O*	O*	•
Adaptive LED Headlights (ALH) [†]		-	-	_	—	•	—	—	•
Advanced keyless entry		-	_	•	•	•	•	•	•
Advanced keyless push-button engine start		•	•	•	•	•	•	•	•
Airbags SRS:	Front (driver and passenger)				•	•			•
	Side (front)			•	•	•			•
	Curtain (front and rear)				•	•			•
	Knee (driver)			•	•	•			•
Anti-lock Braking System (ABS)				•	•	•			•
Blind Spot Monitoring (BSM) [†]				•	•	•			•
Childproof rear door locks				•	•	•			
Cruising & Traffic Support (CTS) ⁺		O^*	O*	O^*	•	•	O*	O*	•
Driver Attention Alert (DAA) [†]					•	•			•
Driver Monitoring [†]		O*	O*	O^*	•	•	O*	O*	•
Dynamic Stability Control (DSC) [†]					•	•		•	•
Electronic Brake-force Distribution (EBD) ⁺				•	•	•			•
Emergency Brake Assist (EBA) [†]					•	•			
Emergency Stop Signal (ESS) [†]					•	•		•	•
Engine immobiliser					•	•		•	•
Forward Obstruction Warning (FOW) [†]				•	•	•		•	•
Front Cross Traffic Alert (FCTA) [†]		O*	O*	O^*	•	•	O*	O*	•
G-Vectoring Control Plus (GVC-Plus) [†]		•	•	•	•	•		•	•
High Beam Control (HBC) [†]		•		•	•	•		•	•
High mount stop lamp	High mount stop lamp			•	•	•		•	•

• = Standard, O^* = Option available as part of optional Vision Technology, - = Not available.


† Driver assist technology only. It should not be used in place of skilled and safe driving practices. It is the driver's sole responsibility to monitor vehicle surroundings and conditions and comply with all applicable laws at all times.



Safety and Security (continued)	G20 Pure	G20 Evolve	G20 Touring	G20 Touring LE	G20 Astina	G25 Touring	G25 GT SP	G25 Astina
Hill Launch Assist (HLA)			•		•	•	•	•
ISOFIX child restraint anchor points and top tethers	•	•	•		•	•	•	•
Lane Departure Warning (LDW) [†]		•	•	•	•	•	•	•
Lane-keep Assist System (LAS) [†]	•	•	•	•	•	•	•	•
Left-hand-side convex (wide angle) exterior mirror	•	•	•	•	•	•	•	•
Parking sensors (front)	O^*	O^*	•	•	•		•	•
Parking sensors (rear)	•			•	•		•	•
Rear Cross Traffic Alert (RCTA) [†]	•	•	•	•	•			•
Remote central locking (2 transmitters)	•		•	•	•		•	•
Reverse camera			•		•	•	•	•
Seat-belt warning (front and rear)			•		•		•	•
Seat-belts (front) with pretensioners, load-limiters and height adjustable shoulder anchorages	•	•	•	•	•	•	•	•
Seat-belts 3-point lap-sash (all seats)	•	•	•	•	•	•	•	•
Side impact door beams	•	•	•	•	•	•	•	•
Smart Brake Support (SBS) [†] with front pedestrian and cycle detection	•	•	•	•	•	•	•	•
Smart Brake Support – Rear (SCS-R) [†]	•		•		•		•	•
Smart Brake Support – Rear Crossing (SBS-RC) ⁺	•				•	•		•
Traction Control System (TCS)	•	•	•	•	•	•	•	•
Traffic Sign Recognition (TSR) ⁺	•	•	•	•	•	•	•	•
Triple H safety construction with front and rear crumple zones	•	•	•		•	•	•	•
Tyre Pressure Monitoring System (TPMS)	•	•	•		•	•	•	•
Whiplash-minimising front seats	•	•	•	•	•	•	•	•

• = Standard, O^* = Option available as part of optional Vision Technology.

† Driver assist technology only. It should not be used in place of skilled and safe driving practices. It is the driver's sole responsibility to monitor vehicle surroundings and conditions and comply with all applicable laws at all times.





For further information, visit mazda.com.au or Freecall 1800 034 411

All care is taken to ensure the accuracy of this brochure and availability of vehicles and features at the time of publication, however, to the extent permitted by law, Mazda Australia Pty Ltd will not be liable for any loss suffered or incurred by a purchaser or prospective purchaser if the content is inaccurate or not up to date, or if it withdraws any vehicles or features referred to in the brochure from the market. Specifications, features and model availability may vary from state to state and may change without notice. Please refer to mazda.com.au or consult your Mazda Dealer prior to placing an order to ascertain current information on model availability, specifications, features and prices. Mazda Australia Pty Ltd ABN 78 004 690 804. 211A Wellington Road, Mulgrave, Victoria 3170. iPod is a trademark of Apple Inc., registered in the US and other countries. Published September 2024. MAZ15524